

Daikin Altherma HPC Heat pump convectors A fresh approach to comfort



FWXV-ABTV3(R) FWXT-ABTV3(C)(L)(CL) FWXM-ATV3(R)



reddot winner 2020

What is

a heat pump convector?

Daikin Altherma HPC provides both cooling and heating. The system is compatible with underfloor piping and radiators in a multi-zoning installation, or can replace radiators in combination with low temperature heat pumps. The unit is suited for use in bedrooms and living rooms thanks to its silent operation.

How does it work?

The way a heat pump convector works is similar to a radiator, as both use convection to heat a room. A radiator creates convection by running water through its pipes. With a heat pump convector, the convection process is faster because there is a small fan behind it, speeding up the heating cycle.

A heat pump convector creates the same room temperature as a traditional radiator, but with lower water temperatures inside the radiator, which in the long run contributes to direct energy savings for end users. 35 °C ~ 45 °C ►

- > Optimized for newly built houses.
- > Can be set at low water temperature (35 °C) which makes it ideal for heat pump applications.

Modulated airflow

When there is less heating demand, the unit modulates its airflow to slow down the fan rate, and in the process, lowers the operational sound. A standard ON/OFF fan running simultaneously at full speed can increase sound pressure.

DC Inverter

Daikin Altherma HPC uses the latest technologies to consume less electricity down to 3W of standby power input.



Natural symbiosis

with heat pumps

By running on low temperature, Daikin Altherma heat pump convectors naturally fit with Daikin heat pumps. The heat pump convector range is made of 3 models:

- 1
- Floor standing model with indoor air quality control (optional)
- Wall mounted model with remote control
- Concealed model hidden in the ceiling or wall



Daikin Altherma HPC Floor standing model



The floor standing heat pump convector impresses with its low sound operations, and its slim design that received the RedDot Award 2020. Next to heating and cooling, the unit can also provide indoor air quality control.

Why Indoor Air Quality Matters

Indoor Air Quality (IAQ) refers to the air quality in a building or structure, breathed in every day by the building's occupants.

When planning new residential buildings, schools, offices or light commercial buildings, many things must be considered. Besides structural factors, there are also the topics of heating, cooling and something often neglected: indoor air quality.

Did you know that the indoor air we breathe, whether at home, at the office, or in a hotel room could in fact be much more polluted than the air outside?


- > 90% of our lives is spent indoors
- Indoor air quality can be 2 to 5 times worse than outdoor air quality because of pollutants, such as pollen, bacteria, etc.



How does Daikin Altherma HPC ensure a healthy and comfortable indoor air quality?

When a pollutant level of indoor air is reached, the IAQ sensor opens a damper, which allows fresh air to come in. The incoming fresh air is immediately heated or cooled (depending on the demand) by the heat pump convector. In this way the indoor air remains of good quality while comfort is ensured.





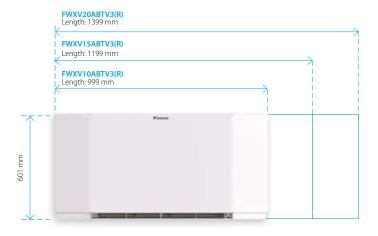
Heat pump convectors - Floor standing model



Slim design

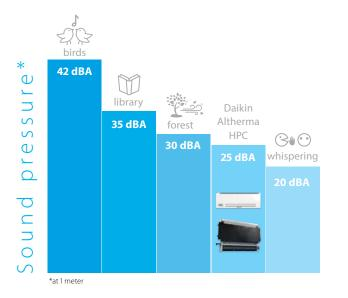


The floor standing Daikin Altherma HPC has a depth of only 135 mm that fits any house or apartment. Its optimised design was rewarded with the Reddot Design Award 2020.



Discreet

As the unit reaches its set point, a continuous modulating fan gradually reduces its speed and creates less noise. For the wall mounted and concealed units, the sound pressure measures 25dB(A) at 1m when the fan is on low-speed setting. Even lower sound pressure in super-silent mode (night mode).



Fast and high capacity

The Daikin Altherma HPC combines the advantages of residential underfloor heating and radiators. It delivers high-capacity heating or cooling faster and can be set at ultra-low temperatures (35/30 °C regime).



Controls

Daikin offers a wide variety of controllers that are functional and have a great design.





> In combination with EKWHCTRL0

EKWHCTRL1A



- > Wall controller
- > Fully modulating
- > In combination with EKWHCTRL0
- > Includes indoor air quality sensor

EKRTCTRL2



> 4 speed settings

ЕКРСВО



- > Built-in controller >
- ON/OFF
- In combination with external thermostats

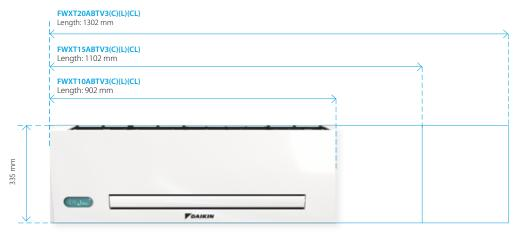
Heat pump convectors - Wall-mounted model



Thanks to its slim design, our wall-mounted unit blends in with your interior discreetly while helping you save valuable floor space.

Slim design

Daikin Altherma HPC is a compact unit made of a design metal casing including all valves.



Depth: 128 mm

Controls

Choice of:

- > Fully modulating controller allowing for remote control of the unit.
- > Infrared remote controller and on-board touch panel.

EKWHCTRL1



> Wall controller
 > Fully modulating
 > For models FWXT-ABTV3(L)



Infrared remote controller

Remote
 Fully modulating

> For models FWXT-ABTV3C(L)

Compactness





The depth of 128 mm is an outstanding technical achievement that ensures a perfect fit in any home.

More space for valves

Ease of installation: the space for hydraulic valves is wide and easily accessible.



3

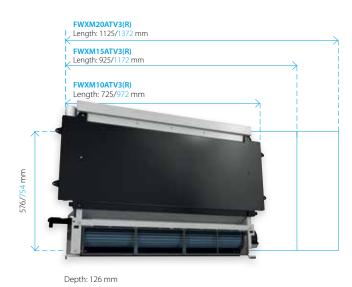
When there is less heating demand, the unit modulates its airflow to slow down the fan rate, and in the process, lowers the operational sound.





Forget about your heating or cooling installation altogether: our concealed model vanishes into the wall or ceiling for visual comfort while preserving its unique heating and cooling capabilities.

Slim design



Blue dimensions are for the front cover.

Controls

EKWHCTRL1

_			
50		-	
	10	-	-

```
    > Wall controller
    > Fully modulating
    > In combination with EKWHCTRL0
```

Flexible installation

Daikin Altherma HPC can be installed in four different ways, allowing you to install it in almost all conditions. The unit can be positioned horizontally or vertically. For horizontal, in-ceiling installation, three different possibilities are offered:

- > Horizontal cover panel and vertical grille for air outlet
- > Horizontal intake grille and vertical grille for air outlet
- > Horizontal intake and outlet grilles





Heat pump convectors - FWXV-ABTV3(R)

Indoor unit					FWXV10ABTV3(R)	FWXV15ABTV3(R)	FWXV20ABTV3(R)		
Cooling capacity	Min.			kW	0,78	1,10	1,13		
at 7/12 °C	Med.			kW	1,11	1,65	1,98		
	Max.			kW	1,62	2,64	2,99		
Sensible cooling	Min.			kW	0,58	0,82	0,85		
apacity at 7/12 °C	Med.			kW	0,71	1,15	1,55		
	Max.			kW	1,25	1,91	2,33		
Heating capacity	Min.			kW	0,87	1,12	1,11		
at 45/40 °C	Med.			kW	1,27	1,83	2,32		
	Max.			kW	1,96	2,86	3,50		
Power input	Min.			w	6	7	8		
	Med.			w	10	13	15		
	Max.			w	19	25	31		
an speed	Min.			RPM	720				
•	Med.	RPM			1220				
	Max.			RPM		1700			
Casing	Colour					White, RAL 9003			
5	Material					Metal sheet			
Dimensions	Unit	Height		mm		601			
	onit	Width		mm	999	1199	1399		
		Depth		mm	333	135	1555		
	Packed unit	Height		mm		690			
	Facked unit				1220		1620		
		Width		mm	1230	1430	1630		
A/-:	11-34	Depth		mm	20	210	24		
Veight	Unit			kg	20	23	26		
Packing	Packed unit			kg	21	24	27		
	Material					Carton			
	Weight			kg	1				
Heat exchanger	Quantity					1			
	Internal coil volume				0,80	1,13	1,46		
		Max Operating pressu	ire	bar		10			
Vater circuit	Piping connections diameter inch					3/4" male			
	Piping material					Copper			
	Heating - Water pressure	Min.		kPa	7	9	8		
	drop at 45/40 °C	Med.		kPa	8	14	15		
		Max.		kPa	11	23	22		
	Cooling - Water pressure	Min.		kPa	7	9	8		
	drop at 7/12 °C	Med.		kPa	8	14	15		
		Max.		kPa	11	23	22		
	Heating - Water flow rate at	Min.		kg/h	150	193	191		
	45/40 °C	Med.		kg/h	218	315	399		
	13, 10 C	Max.		kg/h	337	492	602		
	Cooling - Water flow rate	Min.		kg/h	134	189	194		
	at 7/12 °C	Med.		kg/h	191	284	341		
		Max.		kg/h	279	454	514		
	Pressure	Heating/Max.		bar	215	10	I PIC		
Sound power level	Min.	Tieating/Max.		dBA	40	42	43		
Sound power level	Min. Med.			dBA	40	42	50		
Departies re-	Max.		A 4 :	dBA	56	57	58		
Operation range	Heating	Water side	Min.	°C		30			
	-		Max.	°C		<u> </u>			
	Cooling	Water side	Min.	°C					
			Max.	°C		18			
	Indoor installation	Ambient	Min.	°CDB	0				
			Max.	°CDB	45				
Control systems	Infrared remote control				no				
	On-board control					yes			
Electrical specificati	ons				FWXV10ABTV3(R)	FWXV15ABTV3(R)	FWXV20ABTV3(R)		
Power supply	Phase					1			
	Frequency			Hz		50			
	Voltage			v		230			
					19	25	31		
Electrical power	Max.			VV I	19				
Electrical power consumption	Max. Standby			w w	3	4	5		

Heat pump convectors - FWXT-ABTV3(C)(L)(CL)

Indoor unit					FWXT10ABTV3(C)(L)(CL)	FWXT15ABTV3(C)(L)(CL)	FWXT20ABTV3(C)(L)(CL)
Cooling capacity	Min.			kW	0,49	0,62	0,70
at 7/12 °C	Med.			kW	0,88	1,08	1,21
	Max.			kW	1,24	1,61	1,94
Sensible cooling	Min.			kW	0,37	0,52	0,57
capacity at 7/12 °C	Med.			kW	0,70	0,86	1,02
	Max.			kW	0,98	1,27	1,52
Heating capacity	Min.			kW	0,55	0,79	0,84
at 45/40 °C	Med.			kW	1	1,36	1,75
	Max.			kW	1,50	2,01	2,41
Power input	Min.			w		5	
·	Mid.			w	8	9	10
	Max.			w	19	20	29
Fan speed	Min.		B	RPM		680	
	Med.	RPM				1100	
	Max.			RPM		1500	
Casing	Colour					White, RAL 9003	
Casing	Material					Metal sheet	
Dimensions	Unit	Hoight				335	
Dimensions	onit	Height		mm	002		1202
		Width		mm	902	1102	1302
	D	Depth		mm		128	
	Packed unit	Height		mm		490	
		Width		mm	1030	1230	1430
		Depth	r	mm		210	1
Weight	Unit			kg	14	16	19
	Packed unit			kg	15	17	20
Packing	Material					Carton	
	Weight kg					1	
Heat exchanger	Quantity					1	
	Internal coil volume				0,80	1,13	1,46
		Max Operating press	ure	bar		10	
Water circuit	Piping connections diameter inch					3/4" male	
	Piping material					Copper	
	Heating - Water pressure	Min.		kPa	5,10	4,81	6
	drop at 45/40 °C	Med.		kPa	12	6,30	6,40
	·	Max.		kPa	16,30	7,20	8,10
	Cooling - Water pressure	Min.		kPa	4,80	4,70	5,50
	drop at 7/12 °C	Med.		kPa	10,50	5,60	5,40
		Max.		kPa	11,70	5,05	5,30
	Heating - Water flow rate at	Min.		g/h	95	136	144
	45/40 °C	Med.		g/h	172	234	301
	43/40 C	Max.		g/h	258	346	415
	Cooling - Water flow rate	Min.		.g/h	84	107	120
		Med.		.g/h	151	186	208
	at 7/12 °C						
		Max.		g/h	213	277	334
Cound noused laws	Pressure	Heating/Max.		bar	25	10	37
Sound power level	Min.			dBA	35	36	37
	Med.			dBA	46	47	48
	Max.			dBA	53	54	55
Operation range	Heating	Water side —	Min.	°C		30	
			Max.	°C		85	
	Cooling	Water side —	Min.	°C		5	
			Max.	°C		18	
	Indoor installation	Ambient —		CDB		0	
		Alliplett	Max. °C	CDB		45	
Control systems	Infrared remote control			yes for -C models			
	On-board control					yes	
Electrical specificati	ions				FWXT10ABTV3(C)(L)(CL)	FWXT15ABTV3(C)(L)(CL)	FWXT20ABTV3(C)(L)(CL)
Power supply	Phase					1	
	Frequency			Hz		50	
				V		230	
	Voltage						
Electrical power	Voltage Max.				19		29
Electrical power consumption	Voltage Max. Standby			w	19 3	20 4	29 5

Heat pump convectors - FWXM-ATV3(R)

Indoor unit					FWXM10ATV3(R)	FWXM15ATV3(R)	FWXM20ATV3(R)		
Cooling capacity	Min.			kW	0,75	1,15	1,32		
at 7/12 °C	Med.			kW	1,36	2,08	2,39		
	Max.			kW	2,12	2,81	3,30		
Sensible cooling	Min.			kW	0,59	0,83	1,02		
capacity at 7/12 °C	Med.			kW	1,07	1,51	1,84		
	Max.			kW	1,72	2,11	2,71		
Heating capacity	Min.			kW	0,82	1,20	1,47		
at 45/40 °C	Med.			kW	1,53	2,16	2,59		
	Max.			kW	2,21	3,02	3,81		
Power input	Min.			w	4	6	5		
	Med.			w	8	11	11		
	Max.			w	19	20	29		
Fan speed	Min.			RPM		680			
lanspeed	Med.	RPM				1100			
	Max.			RPM	1500				
Ca - 1									
Casing	Material					No casing			
Dimensions	Unit	Height		mm	705	576	1125		
		Width		mm	725	925	1125		
		Depth		mm		126			
	Packed unit	Height		mm		690	1		
		Width		mm	830	1030	1230		
		Depth		mm		210			
Weight	Unit			kg	12	15	18		
	Packed unit			kg	13	16	19		
Packing	Material					Carton			
	Weight			kg		1			
Heat exchanger	Quantity				1	1	1		
	Internal coil volume			1	0,80	1,13	1,46		
		Max Operating press	ure	bar		10			
Water circuit	Piping connections diameter inch				3/4" male				
	Piping material					Copper			
	Heating - Water pressure	Min.		kPa	1,50	2,70	3		
		Med.		kPa	4,30	9,30	8,90		
	drop at 45/40 °C								
	C III W I	Max.		kPa	1,90	19,10	21,20		
	Cooling - Water pressure	Min.		kPa	1,90	2,70	2,50		
	drop at 7/12 °C	Med.		kPa	4,30	9,90	8,80		
		Max.		kPa	8,20	17,10	18		
	Heating - Water flow rate at 45/40 °C	Min.		kg/h	141	206	253		
		Med.		kg/h	263	372	445		
		Max.		kg/h	380	519	655		
	Cooling - Water flow rate	Min.		kg/h	129	198	227		
	at 7/12 °C	Med.		kg/h	234	358	411		
		Max.		kg/h	365	483	568		
	Pressure	Heating/Max.		bar		10			
Sound power level	Min.			dBA	35	36	36		
	Med.			dBA	45	46	47		
	Max.			dBA	53	54	55		
Operation range			Min.	°C		30			
operationnange	Heating	Water side —	Max.	°C		85			
			Min.	°C		5			
	Cooling	Water side —	Max.	°C		18			
			Min.	°CDB		0			
	Indoor installation	Indoor installation Ambient							
Control aust	Max. °CDB				45				
Control systems	Infrared remote control				no				
	On-board control					no	P14/1/2000 0 000 000 000 000 000		
Electrical specificati					FWXM10ATV3(R)	FWXM15ATV3(R)	FWXM20ATV3(R		
Power supply	Phase					1			
	Frequency			Hz		50			
	Voltage			V		230			
				w	19	20	29		
Electrical power	Max.			VV	19	20	27		
Electrical power consumption	Max. Standby			W	3	4	5		



	•
FWXV10ABTV3(R)	FWXT10ABTV3(C)(L)(




 FWXV10ABTV3(R)
 FWXT10ABTV3(C)(L)(CL)
 FWXM10ATV3(R)
 FWXM15ATV3(R)
 FWXM20ATV3(R)

 FWXV15ABTV3(R)
 FWXT15ABTV3(C)(L)(CL)
 FWXM10ATV3(R)
 FWXM10ATV3(R)
 FWXM20ATV3(R)

 FWXV10ABTV3(R)
 FWXT15ABTV3(C)(L)(CL)
 FWXM10ATV3(R)
 FWXM20ATV3(R)
 FWXM20ATV3(R)

			FWXV2UABTV3(R)	FWX120AB1V3(C)(L)(CL)			
Description	Picture	Material name					
On-board electronic control SMART TOUCH	23: - + + =	EKRTCTRL1	Opt				
with PID full modulating fan and thermostat	5.7. ··· · · ··	ENVICIALI	Ορι				
On-board electronic control SMART TOUCH 4 speeds with thermostat	123	EKRTCTRL2	Opt				
On-board 4 speeds control switch to be combined with Daikin compatibe thermostats	9 · · · ·	EKPCBO	Opt		Opt	Opt	Opt
On board 4 speeds control box to be combine with 4 speed thermostats		EKPCB4S	Opt		Opt	Opt	Opt
On board 1-10V control box to be combine with 1-10V thermostats		EKPCB10	Opt		Opt	Opt	Opt
On-board controller for EKWHCTRL1		EKWHCTRL0	Opt		Opt	Opt	Opt
SMART LCD wall controller with temperature probe, white casing		EKWHCTRL1	Opt	Opt (excl. FWXT-ABTV3(C/CL)	Opt	Opt	Opt
SMART LCD wall controller with temperature probe, white casing, including indoor air quality sensor		EKWHCTRL1A	Opt				
IR remote control				Standard (only FWXT-ABTV3(C/CL)			
Aesthetical feet		EKFA	Opt				
Motorised 2-way valve (FWXV/M)		EK2VK0	Opt		Opt	Opt	Opt
Motorised 2-way valve (FWXT)	a ta a	EKT2VK0		Opt			
Motorised 3-way valve (FWXV/M)		EK3VK1	Opt		Opt	Opt	Opt
Motorised 3-way valve (FWXT)		EKT3VK1		Opt			
L-bow 90 °C		EKEUR90	Opt		Opt	Opt	Opt
Extension piece		EKDIST	Opt		Opt	Opt	Opt
Condensate collector tray for horizontal installation		EKM10COH EKM15COH	Opt Opt				
		EKM20COH EKM10CS	Opt		Opt		
Metal casing	Le 3	EKM15CS EKM20CS				Opt	Opt
		EKM10CH			Opt		Opt
Front cover for ceiling installation		EKM15CH EKM20CH				Opt	Opt
		EKM10CV			Opt		Ορι
Front cover for wall installation		EKM15CV EKM20CV				Opt	Opt
		EKM10DH			Opt		opt
Air intake fitting	V	EKM15DH EKM20DH				Opt	Opt
		EKM20DH EKM10D90			Opt		Opt
90 °C exhaust bend (Horizontal)		EKM15D90				Opt	0-:
		EKM20D90 EKM10DT			Opt		Opt
Telescopic air flow duct		EKM15DT				Opt	
	¥	EKM20DT			<u> </u>		Opt
Aluminum air intake grille with straight airflow		EKM10IS EKM15IS			Opt	Opt	
-		EKM20IS			<u> </u>		Opt
					0+		
Straight airflow vent		EKM10SV			Opt	Ont	
Straight airflow vent					Орг	Opt	Opt
		EKM10SV EKM15SV EKM20SV EKM10IC			Opt		Opt
		EKM10SV EKM15SV EKM20SV EKM10IC EKM15IC				Opt Opt	
Straight airflow vent Aluminum air intake grille with curved airflow		EKM10SV EKM15SV EKM20SV EKM10IC					Opt Opt



Daikin Europe N.V. Naamloze Vennootschap Zandvoordestraat 300 · 8400 Oostende · Belgium · www.daikin.eu · BE 0412 120 336 · RPR Oostende (Publisher)



myymälä: Muuntotie 1 D 3 01510 Vantaa 010 666 72 82 puhelin: e-mail: info@mrlvi.fi avoinna: ma-pe klo 8-16

MIX Paper from ponsible sou FSC responsible sources FSC* C109049 09/21



The present publication is drawn up by way of information only and does not constitute an offer binding upon Daikin Europe N.V. Daikin Europe N.V. has compiled the content of this publication to the best of its knowledge. No express or implied warranty is given for the completeness, accuracy, reliability or fitness for particular purpose of its content and the products and services presented therein. Specifications are subject to change without prior notice. Daikin Europe N.V. explicitly rejects any liability for any direct or indirect damage, in the broadest sense, arising from or related to the use and/or interpretation of this publication. All content is copyrighted by Daikin Europe N.V.

Printed on non-chlorinated paper.